AVANTE[®] SLEEK garage doors ALUMINUM AND GLASS CONSTRUCTION



America's Favorite Garage Doors®



Model AZ6U, Black (Anodized) Frame with Obscure Insulated Glass

A departure from the grid-like pattern of standard aluminum and glass garage doors, the new Avante Sleek model features slim horizontal glass windows and minimal vertical stiles for broad unobstructed views. If you're in search of a garage door with a minimalist frame design that gives off "panoramic vibes" and lets in plenty of daylight, this is it. Customize the door in a number of painted or anodized finishes and glazing options.



Models AZ5U, AZ6U

Models AZ5, AZ6


STYLE AND CONSTRUCTION

- Aluminum frame provides a virtually maintenance-free, long-lasting door.
- Intellicore[®] polyurethane insulated rails and stiles. (Models AZ5U and AZ6U)
- Many glass and panel options available.
- Section joint seal helps keep out air and water.
- Integral reinforcing fin provides increased strength and longevity. (Available on double car models)
- Heavy-duty steel ball bearing rollers with nylon tires provide quiet operation.

*Doors wider than 14' include built-in reinforcing fin. Standard doors 12' and under do not use built-in reinforcing fin. Usage on widths 12'2" to 14' depend upon glass weight. WINDCODE® doors may vary. Contact your Clopay Dealer for details. Calculated door section R-value is in accordance with DASMA TDS-163.



FRAME/SOLID PANEL COLOR OPTIONS



CUSTOM PAINT OPTIONS


Custom colors make Avante® garage doors personal. Choose a Color Blast® finish or RAL Powder Coating to create the perfect door. The only limit is your imagination! See your Clopay Dealer for details.



Models AZ5U and AZ6U not available with RAL Powder Coat finish.



DOOR DESIGNS



(Single car door)



AZ5/AZ5U/AZ6/AZ6U (Double car door)

GLASS/PANEL OPTIONS

MODELS AZ5, AZ5U



Gray Acrylic MODELS AZ6, AZ6U



Clear Glass'



Glass available in single pane or insulated

Custom glass and colors available.



Bronze Acrylic



Gray Laminate Glass Bronze Laminate Glass Black Laminate Glass





al



WARRANTIES

HARDWARE

LIMITED

3 YR

WARRANTY

FINISH

LIMITED

5 Y R

WARRANTY

Frosted Acrylic

Clear Anodized (Color-matched to frame)

Acrylic windows require special cleaning. Never use products that



Clear Anodized











contain ammonia or petroleum products to clean acrylic. Please visit www.clopaydoor.com/acrylic for complete details.



Doors available to meet many regional wind load requirements.

WINDCODE® doors over 16' wide may have reinforcement hardware that shows through the glass panels of the door.



*Glass is tempered. See your Clopay Dealer for details. Or for more information scan the code to the right.

Glass/acrylic panels may be combined with aluminum panels.

(laminated and mirrored glass not available insulated). Panels can be aluminum to match the aluminum frame.



HARDWARE


Attractive color-matched

Available in all standard color options.

aluminum grip handles.

PANEL CONFIGURATIONS (Examples of common sizes shown below)

MODELS AZ5/AZ5U - 6'3" TO 7'5" HIGH DOORS



1 Panel Up to 10'2" Wide 2 Panel 10'3" to 20'2" Wide

MODELS AZ6/AZ6U - 6'3" TO 7'5" HIGH DOORS



1 Panel Up to 9'0" Wide 2 Panel 9'1" to 17'2" Wide

3 Panel 17'3" to 20'2" Wide

MODELS AZ5/AZ5U - 7'6" TO 8'5" HIGH DOORS




1 Panel Up to 10'2" Wide 2 Panel 10'3" to 20'2" Wide


MODELS AZ6/AZ6U - 7'6" TO 8'5" HIGH DOORS



1 Panel Up to 9'0" Wide



2 Panel 9'1" to 17'2" Wide



3 Panel 17'3" to 20'2" Wide



Visit <u>clopaydoor.com</u> or call **1-800-2CLOPAY (225-6729)** for more information on Clopay, America's Favorite Garage Doors. Follow us on

🔚 MADE IN USA 🛛 F 🖸 💟 😰 🕒 🛅 间 🞯

©2023 Clopay Corporation. All rights reserved. RSDR-AVANTEAZSS-22_REV0723



OPEN CAMERA AND POINT!